FELDER®

Resaw Line BAND RESAVVS



FELDER_®



Band Resaws





Industrial band resaws that offer unbeatable performance, great equipment and high feeder and cutting speeds

The new RS series excels in every way:

- » Enclosed sturdy, steel machine chassis
- » Solid, moulded cast iron fly wheel
- » Continuous saw blade cleaning
- » Rollers in front of the machine table
- » Large cutting height
- » Automatic feed ensures a continuous cut.
- » 3 different power feeders can be used
- » Feeder speed up to 40 m/min
- » Table tilt 20°
- » Scale for the saw blade tension



Variations

Models & Your Advantages



FB 940 RS

- » Cutting height: 550 mm
- » Rip capacity: 910 mm » Flywheel-Ø: 940 mm
- » Table size: 860 x 1100 mm
- » Cutting speed: 1950 m/min



FB 740 RS

- » Cutting height: 450 mm
- » Rip capacity: 710 mm » Flywheel-Ø: 740 mm
- » Table size:
- 860 x 1100 mm
- » Cutting speed: 1740 m/min

Choosing Felder – a risk-free decision

- » The right machine for every budget
- » Complete reliability in professional use
- » Tailor made machine solutions
- » High quality cast iron machine table and aggregates
- » Innovative detail solutions derived from 65 years of experience - already included in the standard configuration
- » First class manufacturing and finishing stand-
- » Intuitive application concepts
- » Modern, distinct design
- » Quality and precision from AUSTRIA
- » Powerful and efficient
- » Complete package: Comprehensive service support

FELDER_®

The most important highlights at a glance



Bandsaw blade guides

Lower and upper saw blade guides with bronze elements (optional).



Continuous speed adjustment up to 35 m/min. Pneumatic tilt-away mechanism of the feeder, ideal for cutting heights up to 160 mm.





Solid, cambered cast iron fly wheel for industrial

Details




RA 21 CP


Pneumatic tilt-away mechanism of the feeder, ideal for cutting heights from 160–230 mm RA 21 CP: with 10 speeds

Continuously adjustable feed speed, RA 200 CPM and RA 260 CPM

Continuously adjustable feed speed up to 40 m/min. Pneumatic tilt-away mechanism of the feeder, ideal for cutting heights up to 160 mm.




8 | Resaw Line Bandsaw



The new RS series excels in every way:

Advantages of a band resaw

- » Increased productivity
- » Reduced waste when compared to multi-blade circular saws or panel saws
- » Large cutting height
- » Automatic feed ensures a continuous cut.
- » High cutting quality, areas of application: Thin veneers; solid plywood; roof battens + roof trusses; floor mouldings; cornice mouldings; handrails; steps, stair stringers; boat building; top layer flooring





Details **9**

Technical specifications

Bandsaw unit		FB 740 RS	FB 940 RS
-	Cutting height in mm	450	550
-	Cutting width in mm	710	910
-	Rollers-Ø mm	740	940
-	Cutting speed	1500 m/min, 25 m/s (3 × 400 V 50 Hz) / 1800 m/min, 30 m/s (3 × 230 V 60 Hz)	1700 m/min, 28,3 m/s (3 × 400 V 50 Hz) / 1850 m/min, 30,8 m/s (3 × 230 V 60 Hz
262	Bandsaw guides with bronze elements (SW)	0	0

Techn	ical specifications of the power feeders		
300	13.2.020 - RA 21 CP, cutting height 160-230 mm, 10 feed speeds 2.5/4//5/7/8/12.5/14/20/25/40 m/min	0	0
301	13.2.021 - RA 200 CPM, max. cutting height 160 mm, feed speeds 3.5-35 m/min	0	0
302	13.2.022 - RA 260 CPM, cutting height 160-230 mm, feed speeds 3.5-35 m/min	0	0

General			
-	Table size in mm	860 x 110	860 x 1100
-	Total height in mm	2500	2900
-	Extraction connection in mm	2x 140	2x 140
-	Weight kg (with standard configuration)	650	830
223	IPPC palette	0	0

Impo	rtant accessories		
180	Bandsaw blades L 5365 mm,W=80 mm	0	-
190	Bandsaw blades L 6630 mm,W=90 mm	-	0

Transport		
221 Container transport preparation	0	0

EUS

K 500

Product range











Dowel Boring Machine, Drilling Machine and Horizontal Mortiser









Wide Belt Sanding Machines









FW 1102 perform FW 1102 classic FW 950 classic







Belt and Edge Sanders



















Edgebanders



G 500 EX









FBP 50/60/70





Vertical panel saw



Extraction Units & Briquetting Presses























AF 22-D200 AF 22 Mobil/Stand/Wandmontage AF 16









Felder Quality and precision in a nutshell

Since 1956, a guarantee for perfect results with excellent ease of use and reliability in regular professional use. Woodworkers are always enthusiastic about the individual and solid solutions for small and mid-sized businesses.

FELDER GROUP

KR-Felder-Straße 1 A-6060 HALL in Tirol

- Tel. +44 1908 635000
 <u>www.felder.uk</u>
 <u>Contact</u>
- Tel. +353 906625756www.felder.ieContact
- Tel. 1800 274 3040
 <u>www.felder.in</u>
 <u>Contact</u>
- Tel. +43 5223 58500 <u>www.felder.int</u> Contact